

# Chromium and nickel mobilization from a contaminated soil using chelants

Liliane Jean, François Bordas, Jean-Claude Bollinger

#### ▶ To cite this version:

Liliane Jean, François Bordas, Jean-Claude Bollinger. Chromium and nickel mobilization from a contaminated soil using chelants. Environmental Pollution, 2007, 147 (3), pp.729-736. hal-00638978

## HAL Id: hal-00638978 https://unilim.hal.science/hal-00638978

Submitted on 7 Nov 2011

**HAL** is a multi-disciplinary open access archive for the deposit and dissemination of scientific research documents, whether they are published or not. The documents may come from teaching and research institutions in France or abroad, or from public or private research centers. L'archive ouverte pluridisciplinaire **HAL**, est destinée au dépôt et à la diffusion de documents scientifiques de niveau recherche, publiés ou non, émanant des établissements d'enseignement et de recherche français ou étrangers, des laboratoires publics ou privés.

1	
2	
3	
4	
5	
6	
7	Chromium and nickel mobilization from a contaminated soil
8	using chelants
9	
10	
11	
12	Liliane Jean, François Bordas*, Jean-Claude Bollinger
13	Laboratoire des Sciences de l'Eau et de l'Environnement, Université de Limoges
14	123 avenue Albert Thomas, 87060 Limoges, France
15	
16	
17	
18	
19	*Corresponding author: E-mail address: francois.bordas@unilim.fr
20	Tel.: (+33) 555 457 485; Fax: (+33) 555 457 203

# 1 Abstract

2	The mobilization of chromium and nickel from an industrial soil was investigated using
3	two biodegradable chelants (citric acid and histidine), compared with a persistent one
4	(ethylenediaminetetraacetic acid). Successive metal mobilizations were carried out in batch
5	experiments. The main reactions involved were estimated by modelling the system with MINEQL+.
6	For a single mobilization, citric acid was the most effective for Cr mobilization and EDTA for Ni.
7	Their effectiveness could be explained by their ability to solubilize the mineral matrix and by the
8	competition for the surfaces sites to desorb Cr(VI). Before and after the mobilizations, the
9	distribution of metals was determined by a sequential extraction procedure. Only slight
10	modifications were observed due to the low percentage of solubilized metal. A concentration of
11	0.05 mol.L <sup>-1</sup> (citric acid and EDTA) allows a good compromise between metal mobilization and
12	preservation of the soil mineral integrity.
13	
14	Keywords: contaminated soil, chromium, nickel, chelant, mobilization
15	

16 Capsule: Chelant-induced dissolution of soil mineral matrix which controls metal solubilization

#### 1 1. Introduction

2

3 Metal contaminated soils are a serious environmental problem with implications for human 4 health. The presence of metals in soil has two main origins: the alteration of the bedrock and human 5 activities, the latter being the major cause of high levels of metals in soils (metallurgical industries, surface treatment industries, sewage sludge amendment...). The risks are related to the mobility and 6 7 the bioavailability of the metals and consequently to their speciation in soil. Even when 8 immobilized in the less mobile fractions, metals remain harmful and constitute pollutant stores, 9 which can be removed if environmental conditions such as pH and Eh change (Stumm and 10 Sulzberger, 1992; Bourg and Loch, 1995).

Various remediation methods, in-situ or ex-situ, are available. The conventional methods
 are solidification/stabilization, biochemical processes, phytoremediation, soil washing (Mulligan et
 al., 2001). Among ex-situ techniques, soil washing using chelating agents is an effective technique
 (Peters, 1999).

15 Many studies have been carried out on metal extraction with chelants such as ethylenediaminetetraacetic acid - EDTA, citric acid, nitrilotriacetic acid - NTA, [S,S]-16 17 ethylenediaminedisuccinic acid - EDDS (Wasay et al., 2001; Kim et al., 2003; Tandy et al., 2004; Luo et al., 2005; Di Palma and Ferrantelli, 2005; Leštan and Kos, 2005). These chelants have a high 18 19 affinity for many metals. Several parameters must be taken into account, the choice of the ratio of 20 chelant to metals being important. Consequently, chelant concentration must be higher than trace 21 metal concentration to obtain maximum extraction. But in the soil, there are also major elements 22 such as Fe, Al, Mn, Mg and Ca which can be simultaneously solubilized by the chelants (Kim et al., 23 2003; Tandy et al., 2004).

24 Whereas many papers have been published about metal extraction with chelants, only few 25 studies have been carried out about Ni and especially Cr extraction. Extractions of Cr and/or Ni using chelants were mainly studied with the purpose of phytoextraction (Turgut et al., 2004; Meers 26 27 et al., 2005; do Nascimento et al., 2006). Indeed, chelating agents increase the solubility of heavy 28 metals for plant uptake during phytoremediation (Brooks, 1998; Salt et al., 1998). It is of course 29 important to know the degree of biodegradability of the chelants. EDTA is persistent in the 30 environment (Bucheli-Witschel and Egli, 2001) and its presence in soil can lead to uncontrolled 31 leaching of metals (Bordas and Bourg, 1998b), thus limiting its use for phytoextraction (Alkorta et 32 al., 2004). Citric acid and histidine are natural organic molecules that are easily biodegradable, their 33 half-lives, in a soil suspension, being a few days (Brynhildsen and Rosswald, 1997; Römkens et al., 34 2002).

The aim of this study is to compare the ability of two natural and biodegradable chelants
 (citric acid and histidine) with a persistent one (EDTA) to solubilise metals from an industrial soil
 contaminated mainly by nickel and chromium.

4

#### 5 **2. Materials and methods**

6

All reagents used to prepare the solutions were with an analytical grade. High purity deionized water (Milli-Q system: resistivity 18.2 M $\Omega$ .cm, TOC < 10 µg.L<sup>-1</sup>) was used for all experiments.

10

11 2.1. Soil sampling and characterization

12

13 The studied soil came from a metallurgical site where special steels, superalloys, aluminium and titanium alloys are produced. The pollution was due to long time refuse storage on 14 15 the bare ground. Before sampling, a superficial layer of soil (0-5 cm) containing refuse and the main 16 part of the litter was discarded. The 5-10 cm layer of the soil was then sampled manually near the 17 storage zone. This thickness was selected due to its contamination rate. The soil was air-dried and sieved (< 2 mm) (AFNOR, 1994). Soil properties:  $pH_{H2O}$  (6.3 ± 0.1),  $pH_{KCl}$  (5.3 ± 0.1), organic 18 carbon  $(2.90 \pm 0.08 \text{ g.kg}^{-1})$ , cation exchange capacity  $(12.3 \pm 0.1 \text{ meq}/100 \text{ g})$  were determined by 19 20 standard methods (AFNOR, 2004). The granulometry was determined by the standard method, NF 21 X 31-107 (AFNOR, 2004). Bulk powder X-ray diffraction (XRD) was used for mineralogical 22 characterization of the soil sample (INEL CPS 120° Curved Position Sensitive Detector, CuKa1).

The total metal content was determined in the sample after a microwave-assisted digestion with *aqua regia* (microwave oven: MARCH 5, CEM). A recent study (Larner et al., 2006) proved the correctness of this method by comparison with HF digestion.

The chemical distribution of metals in the soil was quantified by the BCR sequential
extractions procedure (Ure et al., 1993) accelerated by ultrasound (Pérez-Cid et al., 1998) (Table
1). The sonication was done with a 60W probe (Bandelin, model HD 70). After centrifugation
(3000 g), the supernatant was filtered through 0.45 µm cellulose nitrate filter (Sartorius).
The fractionation of Fe was determined by oxalate (Schwertmann, 1964) and pyrophosphate
extraction (McKeague, 1967). Oxalate extracts the poorly crystalline Fe oxides and the organically
bound Fe and pyrophosphate extracts organically bound Fe.

33 To determine the speciation of Cr, an alkaline digestion was applied ( $0.5 \text{ mol.L}^{-1} \text{ NaOH} + 0.28$ 

 $34 \text{ mol.L}^{-1} \text{ Na}_2 \text{CO}_3$ ) and the quantification of Cr(VI) was carried out using the colorimetric method

with diphenylcarbazide (Centre d'expertise en analyse environnementale du Québec, 2003). Cr(III)
 is calculated by subtracting Cr(VI) from total Cr.

3

4 2.2. Batch mobilization with chelating agent

5

Metal mobilizations were carried out in batch experiments at room temperature (20 ± 2°C).
The solid:solution ratio was 1:10 with 50 mL of EDTA, citric acid or histidine solutions. Na<sub>2</sub>EDTA salt, citric acid and L-histidine were used. Three replicates were made.

9 An optimum contact time was determined by a preliminary experiment. For this, each 10 chelating agent was applied at 0.01 mol.L<sup>-1</sup> and the suspension pH was established with no 11 adjustment (variation of pH were 3.2-5.2, 4.7-5.7, 7.2-7.9 respectively for citric acid, EDTA and 12 histidine). The suspensions were shaken on an orbital shaker (IKA Labortechnik KS501 digital 13 model - 150 rpm). At various time intervals (1, 4, 16, 24, 48, 72, 96, 144 h), sacrificial samples 14 were analyzed for metal content.

The effect of chelating agent concentration was studied in the range 10<sup>-3</sup> to 1 mol.L<sup>-1</sup> 15 16 during 140 h. The initial pH of the solutions was adjusted with HNO<sub>3</sub> or NaOH to the soil  $pH_{H2O}$ 17 value (6.3). During these experiments, no adjustment of pH was made; the variations were: 6.3-7.7, 18 6.3-6.3, 6.3-7.3 respectively for citric acid, EDTA and histidine. At the end of the experiment, after 19 centrifugation and filtration, the soil was recovered, rinsed with 50 mL of de-ionized water and then air-dried at room temperature. This technique limits modifications in the metals' distribution 20 21 (Bordas and Bourg, 1998a). The distribution of residual metals was determined by the sequential 22 extractions procedure.

- 23
- 24 2.3. Respirometric tests
- 25

A respirometric BOD OxiTop® (WTW, Germany) method was used to monitor the biodegradation of citric acid. Respirometric tests were carried out in the designated measuring bottles: four replicates with citric acid solution at 0.05 mol.L<sup>-1</sup> and two controls with de-ionized water. A ratio of 9.7 g of soil in 97 mL of solution was used. No inoculums or inhibitors were added. The suspensions of soil were stirred at  $20 \pm 1^{\circ}$ C, in a thermostated room (WTW, Germany), in the dark for 15 days.

32

33 2.4. Chemical analysis and modeling

1	For all experiments, the metals were analyzed after sample centrifugation (3000 $g$ -
2	Bioblock Scientific, Sigma 2-15) and filtration (0.45 µm cellulose nitrate filter-Sartorius).
3	Depending on the concentration, flame atomic absorption spectrometer (Varian SpectrAA 220) or
4	graphite furnace atomic absorption spectrometer (Varian SpectrAA 800) was used.
5	
6	To estimate the main reactions involved in the extracting solutions, the system was modelled with
7	MINEQL+, considering:
8	• the main solubilized elements: Al, Fe, Mg, Ca, Mn, Zn, Cu, Pb, Co, Cr(III) and Ni;
9	• the constants used come from MINEQL and other databases: Schecher and McAvoy (2001), Pettit
10	and Powell (2001);
11	• the calculation was done at 20°C, the ionic strength and the pH were calculated by MINEQL+.
12	
13	3. Results and discussion
14	
15	3.1. Metals speciation in the soil
16	
17	The studied soil was a sandy, acid soil, with a low organic carbon content and with
18	moderate levels in Cu, Co, Pb ( <b>Table 2</b> ). In this study, we focused mainly on Cr and Ni because
19	they were present in relatively large proportions, have an environmental impact and are rarely
20	studied (especially Cr) under such conditions. <b>Table 3</b> shows the distribution of Cr and Ni in
21	different soil fractions ("control"): $105 \pm 34\%$ of total Cr and $87 \pm 12\%$ of total Ni were recovered.
22	Cr and Ni were present mainly in the "residual" fraction, $101 \pm 34\%$ for Cr and $75 \pm 5\%$ for Ni.
23	Only minor amounts of Cr and Ni were found in the "acid extractable" fraction. Although such a
24	distribution and recovery have been observed in industrial soils (McGrath, 1996; Davidson et al.,
25	1998), it is possible that the R2 fraction ("reducible" fraction) was under-estimated. In our studied
26	soil, crystalline Fe (Fe <sub>T</sub> - $F_{oxa}$ ) is 81 ± 2 %; XRD diagrams (data not shown) showed the presence of
27	maghémite ( $\gamma$ -Fe <sub>2</sub> O <sub>3</sub> ). According to the literature, crystalline Fe is known to be only slightly
28	solubilised by hydroxylammonium chloride (Xiao-Quan and Bin, 1993; La Force and Fendorf,
29	2000; Davidson et al., 2004; Neaman et al., 2004).
30	In the environment, chromium is present in two stable forms Cr(VI) and Cr(III). The
31	chromium speciation experiment allows to estimate the content in Cr(VI) $(28 \pm 3 \text{ mg.kg}^{-1})$

32 representing  $25 \pm 3\%$  of the total Cr.

33

34 3.2. Kinetics of metal mobilization in the presence of chelants

2 **Figure 1** indicates two steps in metal mobilization: a fast step (<1 h) followed by a slower 3 one. This has already been observed by many authors (Bordas and Bourg, 1998b; Bermond et al., 4 2005). The fast step corresponds to the solubilization of accessible metals (exchangeable and 5 slightly adsorbed). During this fast step, the mobilization is greater for Ni than for Cr. This result is 6 consistent with the fractionation of the metals in the soil (Table 3) which showed more Ni in the R1 7 fraction (acid extractable) than Cr. The slower step may correspond to the solubilization of less 8 mobile and less accessible metals, those bound to oxides, which requires a partial dissolution of the 9 matrix. This step is important for the Ni extraction with EDTA, which can be explained by the 10 amount of Ni in the "reducible fraction" fraction compared to Cr (Table 3) (Nowack, 2002; Dubbin, 11 2004).

As over a contact time of 140 h, the major part of the mobilizable metals is extracted; this was considered to be appropriate for the present study. "True equilibrium" would be reached after longer extraction times; it depends on the chelants and the mineral matrix considered (Bordas and Bourg, 1998b; Fangueiro et al., 2002).

16 The respirometric test (BOD OxiTop® method), showed an increase in microbial activity in the 17 presence of citric acid after 168 h (data not shown), thus only a slight degradation of citric acid by 18 microbial activity would be expected for a contact time of 140 h. A limited and slow biodegradation 19 of the nickel-citrate complex in the presence of a selected citrate-metabolizing bacterium has indeed 20 been evidenced by Francis et al. (1992).

21

1

22 3.3. Effect of the chelating agents on metals mobilization

23

For these experiments, the initial pH of the chelating agent solutions was adjusted to the soil pH and monitored throughout the experiment. At the end of the experiments the pHs were respectively 7.7, 6.3 and 7.3 with citric acid, EDTA and histidine. The percentage of Cr extracted was calculated from total Cr content. The main reactions involved in the metals' complexation by chelants were estimated by modelling the system for the pH range 5-8 using MINEQL+ (Schecher and McAvoy, 2001).

The percentage of Cr and Ni extracted increased with the chelating agent concentration up to a maximal value (**Figure 2**). Effectiveness of the reagents for Cr mobilization can be classified as: citric acid > EDTA >> histidine. For 0.1 mol.L<sup>-1</sup> citric acid,  $7.7 \pm 0.1\%$  of Cr was extracted, beyond 0.1 mol.L<sup>-1</sup> the effectiveness of citric acid was similar. Within pH range of the experiments, Cr was

totally complexed with EDTA and citrate, as Cr(EDTA)<sup>-</sup> and Cr(citrate)<sup>0</sup> respectively. Quiros et al. 1 (1992) and Hamada et al. (2003) described only discrete  $Cr(citrate)_2^{3-1}$  units; these authors did not 2 quote formation constants. Thus, in the absence of data, the  $Cr(citrate)_2^{3}$  complex was not taken 3 into account. In the absence of data on complexation constants, the Cr(histidine)<sup>2+</sup> complexes were 4 not taken into account. For Ni, a maximum of  $12.8 \pm 0.8$  % was extracted with 0.1 mol.L<sup>-1</sup> EDTA. 5 The effectiveness of the reagents for Ni mobilization can be classified as: EDTA > citric acid > 6 histidine. Within pH range of our experiments, Ni was totally complexed with chelants. Ni(EDTA)<sup>2-</sup> 7 8 and Ni(histidine)<sup>+</sup> were the only complexes formed with these two chelants whereas for citrate. there was a mixture of three Ni complexes: Ni(citrate) (10%), NiH(citrate) $2^{3-}$  (35\%) and 9 Ni(citrate) $_{2}^{4-}$  (55 %). 10

11 The effectiveness of the chelants ability to solubilize Cr and Ni, observed during our 12 experiments, is not directly related to their complexation constants (Table 4). For example, Cr was better solubilized by citrate than by EDTA whereas logK(Cr(EDTA<sup>-</sup>)) is greater than log 13 K(Cr(citrate)<sup>0</sup>). This order cannot be justified by the differences in pH conditions. For all 14 experiments, chelants were in large excess compared to total Cr and Ni. Ca, Fe, Mn, Al, and Mg, 15 16 were simultaneously solubilized by chelants (Table 5) corresponding to a partial dissolution of the 17 mineral matrix. According to our modeling, the totality of the solubilized metals was complexed 18 with chelants; however because of their excess, 70 to 80% of the chelants were always present as 19 uncomplexed species. Consequently, the differences in the order of efficiency can not be explained 20 totally by the chelant speciation.

For a chelant concentration of 0.05 mol.L<sup>-1</sup>, the amounts of Cr(III) and Cr(VI), present in the extraction solution after 140 h, were determined (**Table 6**). Cr(VI) is more mobilized in presence of citric acid  $(1.6 \pm 0.3 \%)$  than with EDTA  $(0.6 \pm 0.1 \%)$  or histidine  $(0.1 \pm 0.3 \%)$ . The chelating agents do not bind Cr(VI) but could desorb it by competition for surface sites as well known for phosphates with ascorbate, citrate and EDTA (Nowack and Sigg, 1996; Geelhoed et al.,

1	1998; Hu et al., 2001). Then, citric acid could be more potent in desorbing Cr(VI) than EDTA or
2	histidine, in complement of the mobilization of Cr(III) by complexation.
3	Moreover, the mineral fraction of the soil was more solubilized with citric acid than with EDTA or
4	histidine (Table 5) which could explain also the greater mobilization of Cr. Then, it is possible that
5	Ni is included in different minerals that citric acid does not solubilize, or only slightly. The
6	effectiveness of chelants in mobilizing Cr and Ni could result of these two phenomena.
7	
8	3.4. Successive extractions with the selected concentration
9	
10	For the two most effective chelants (citric acid and EDTA), a concentration of 0.05 mol.L <sup>-1</sup>
11	seems to be a good compromise between the mobilization of Cr and Ni and the solubilization of the
12	mineral matrix of the soil. Different authors have shown the importance of the mineral matrix.
13	Papassiopi et al. (1999) worked on a calcareous contaminated soil (Pb, Zn and Cd) from past
14	mining and smelting activities. They showed that a limited percentage (less than 10%) of the
15	available EDTA was used for the removal of metals while 90% was consumed by the dissolution of
16	calcite. This was also noted by Lim et al. (2005) who examined EDTA in the removal of metals
17	from a laboratory-contaminated soil (Pb, Cd, Ni). As suggested by these authors, a low
18	concentration of chelants was favourable to the mobilization of metal while preserving the original
19	soil mineral composition.
20	A concentration of citric acid 0.05 mol.L <sup>-1</sup> , extracted, respectively, $20.9 \pm 0.3$ % Co, $2.0 \pm 0.1$ %
21	Cu, 7.7 $\pm$ 0.2 % Zn, 2.4 $\pm$ 0.1 % Pb. At the same concentration EDTA extracted 22.0 $\pm$ 0.4 %, 30 $\pm$
22	3 %, 6.20 $\pm$ 0.02 %, 27.9 $\pm$ 0.2 % of these metals. Only Zn is in the same proportion as Cr and Ni.
23	Zn was better extracted than Cr, by citric acid and EDTA, and was solubilized in the same
24	proportion as Ni. Taking into account their amounts in the soil, Co was better extracted than Cu, Pb
25	with citric acid; and with EDTA, they were mobilized in the same proportion.

1	Successive mobilizations were carried out, during 140 h, to check if the metals potentially
2	mobilizable could be solubilized, under our experimental conditions (Figure 3). Whatever the
3	chelant considered, the percentage of Cr extracted during the first and the second mobilization was
4	similar and decreased for the third. For Ni, the decrease was observed from the second mobilization
5	on. EDTA and citrate mobilized a large amount of the major elements, hence the great mobilization
6	of Cr and Ni in the first mobilization (Table 5). In the second and the third mobilization, major
7	elements were mobilized at low concentrations (data not shown), which led to the decrease after
8	these mobilizations. In the presence of chelants, the metals were extracted from a store of
9	mobilizable metals operationally defined by the experimental conditions used. For Cr, this store is
10	exhausted after the second extraction and for Ni it was exhausted after the first one.
11	
12	3.5. Distribution of metals in soil after treatment with chelating agents
13	
14	Table 3 shows the distribution of chromium and nickel in the soil fractions before and
15	after the mobilization with 0.05 mol.L <sup>-1</sup> of chelants. After the first treatment, Cr and Ni remained
16	mainly in the "residual" fraction (R4). The amount of Ni in the first three fractions $(R1 + R2 + R3)$
17	decreased from $10 \pm 1\%$ (before treatment) to 5.1 $\pm 0.8\%$ , whatever the chelant. Ni was extracted
18	mainly from the "acid extractable" fraction (R1), as it is easily accessible to the chelating agents,
19	but it was also extracted from the fractions R2 and R3.
20	In the case of Cr, the results show that the sum of metal contained in the first three fractions
21	$(R1 + R2 + R3)$ decreased slightly from $3.7 \pm 0.1\%$ (before treatment) to $3.2 \pm 0.3\%$ , whatever the
22	chelant. The amount of Cr decreased in the fraction R3, but increased in the fractions R1 and R2
23	after the treatment. It seems that Cr was extracted from the fractions R3 and R4 and was
24	redistributed in both fractions, R1 and R2. In sequential extractions, the reagents used are rarely
25	totally phase-specific. Even if the use of hydroxylammonium chloride is more generally applicable,
26	this reagent does not bring about a complete dissolution of the iron-oxides (Xiao-Quan and Bin,
27	1993; La Force and Fendorf, 2000; Davidson et al., 2004; Neaman et al., 2004). During the
28	sequential extractions, Cr bound to the iron oxides might not be extracted effectively from the

1 fraction R2, and thus it can be extracted with the last fraction R4, but also in fraction R3. This part

2 of Cr can thus be redistributed in the fractions R1 and R2, during the mobilization with chelants.

In the studied case, the modifications in metal speciation from the second and the third extraction could not be evaluated because of: (i) the low quantities of extracted metals, (ii) the changes in soil composition during the extractions in presence of chelants (partial dissolution of the mineral phases), (iii) the lack of selectivity of reagents used in the sequential extractions procedure and (iv) the possible of readsorption during the protocol.

8

#### 9 **4. Conclusions**

10

11 The results of this study, as regards the comparison between the ability of two natural and 12 biodegradable chelants with a persistent one to solubilize chromium and nickel from a contaminated 13 soil, can be summarized as follows:

• EDTA and citric acid appear to offer the greatest potential as chelating agents, histidine was

15 ineffective in mobilizing Cr and Ni from the soil.

- Effectiveness of the chelants for Cr extraction can be classified as: citric acid > EDTA >>
- 17 histidine.

• For Ni, the effectiveness order was: EDTA > citric acid > histidine.

19 • The effectiveness of the chelants, to solubilize Cr and Ni, observed during our experiments is not

20 directly related to their complexation constants. It could be explained by: (i) their ability to

21 solubilize the mineral matrix containing the metals (Al, Ca, Mn, Mg and Fe were removed

simultaneously with Cr and Ni by the chelants); (ii) by the competition of the chelating agents with

23 Cr(VI) on the surface sites.

In the studied case, a concentration of 0.05 mol.L<sup>-1</sup> allows having a good compromise between
metals mobilization and preservation the soil mineral integrity.

• After a single extraction with  $0.05 \text{ mol}.L^{-1}$  of chelant, a potentially remobilizable store of metals

27 could remain available. The percentage of Cr extracted during the first and the second mobilizations

28 was similar but decreased for the third. For Ni, the decrease was observed from the second

29 mobilization on.

30 • A sequential extraction procedure, carried out before and after the metal extractions showed only

31 slight modifications due to the low percentage of solubilized metals.

32

#### 33 Acknowledgments

1	The authors thank the anonymous reviewers for their constructive comments. This work was
2	partially supported by the Regional Council of Limousin, the "Contrat de Plan Etat-Région" and
3	"Plan Massif Central".
4	
5	References
6	
7	AFNOR, 1994. Qualité des sols, AFNOR Edition, Paris.
8	
9	AFNOR, 2004. Evaluation de la qualité des sols, Volume 1. AFNOR Edition, Paris.
10	
11	Alkorta, I., Hernández-Allica, J., Becerril, J.M., Amezaga, I., Albizu, I., Onaindia, M., Garbisu, C.,
12	2004. Chelate-enhanced phytoremediation of soils polluted with heavy metals. Reviews in
13	Environmental Science and Biotechnology 3, 55-70.
14	
15	Bermond, A., Varrault, G., Sappin-Didier, V., Mench, M., 2005. A kinetic approach to predict soil
16	trace metal bioavailability: preliminary results. Plant and Soil 275, 21-29.
17	
18	Bordas, F., Bourg, A.C.M., 1998a. A critical evaluation of sample pretreatment for storage of
19	contaminated sediments to be investigated for the potential mobility of their heavy metal load.
20	Water, Air and Soil Pollution 103, 137-149.
21	
22	Bordas, F., Bourg, A.C.M., 1998b. Effect of complexing agents (EDTA and ATMP) on the
23	remobilization of heavy metals from a polluted river sediment. Aquatic Geochemistry 4, 201-214.
24	
25	Bourg, A.C.M., Loch, J.P.G., 1995. Mobilization of heavy metals as affected by pH and by redox
26	conditions. In: Salomons W., Stigliani W.M., Biogeodynamics of pollutants in soils and sediment.
27	Springer, Berlin pp. 87-102.
28	
29	Brooks, R.R., 1998. Plants that hyperaccumulate heavy metals, CAB International, Wallingford.
30	
31	Brynhildsen, L., Rosswall, T., 1997. Effects of metals on the microbial mineralization of organic
32	acids. Water, Air and Soil Pollution 94, 45-57.
33	
34	Bucheli-Witschel, M., Egli, T., 2001. Environmental fate and microbial degradation of
35	aminopolycarboxylic acids. FEMS Microbiology Reviews 25, 69-106.

1	
2	Centre d'expertise en analyse environnementale du Québec, 2003. Détermination du Chrome
3	hexavalent : méthode colorimétrique. MA. 200-CrHex 1.0. Ministère de l'Environnement du
4	Québec.
5	
6	Davidson, C.M., Duncan, A.L., Littlejohn, D., Ure, A.M., Garden, L.M., 1998. A critical evaluation
7	of the three-stage BCR sequential extraction procedure to assess the potential mobility and toxicity
8	of heavy metals in industrially-contaminated land. Analytica Chimica Acta 363, 45-55.
9	
10	Davidson, C.M., Hursthouse, A.S., Tognarelli, D.M., Ure, A.M., Urquhart, G.J., 2004. Should acid
11	ammonium oxalate replace hydroxylammonium chloride in step 2 of the revised BCR sequential
12	extraction protocol for soil and sediment? Analytica Chimica Acta 508, 193-199.
13	
14	Di Palma, L., Ferrantelli, P., 2005. Copper leaching from a sandy soil: mechanism and parameters
15	affecting EDTA extraction. Journal of Hazardous Materials B122, 85-90.
16	
17	do Nascimento, C.W.A., Amarasiriwardena, D., Xing B., 2006. Comparison of natural organic
18	acids and synthetic chelates at enhancing phytoextraction of metals from a multi-metal
19	contaminated soil. Environmental Pollution 140, 114-123.
20	
21	Dubbin, W.E., 2004. Influence of organic ligands on Cr desorption from hydroxy-Cr intercalated
22	montmorillonite. Chemosphere 54, 1071-1077.
23	
24	Fanguerio, D., Bermond, A., Santos, E., Carapuça, H., Duarte A., 2002. Heavy metal mobility
25	assessment in sediments based on a kinetic approach of the EDTA extraction: search for optimal
26	experimental conditions. Analytica Chimica Acta 459, 245-256.
27	
28	Francis, A.J., Dodge, C.J., Gillow, J.B., 1992. Biodegradation of metal citrate complexes and
29	implications for toxic-metal mobility. Nature 356, 140-142.
30	
31	Geelhoed, J.S., Hiemstra, T., Van Riemsdijk, W.H., 1998. Competitive interaction between
32	phosphate and citrate on goethite. Environmental Science and Technology 32, 2119-2123.
33	

1	Hamada, Y.Z., Carlson, B.L., Shank, J.T., 2003. Potentiometric and UV-Vis spectroscopy studies of
2	citrate with the hexaquo Fe <sup>3+</sup> and Cr <sup>3+</sup> metal ions. Synthesis and Reactivity in Inorganic and Metal-
3	Organic Chemistry 33, 1425-1440.
4	
5	Hu, H.Q., He, J.Z., Li, X.Y., Liu, F., 2001. Effect of several organic acids on phosphate adsorption
6	by variable charge soils of central China. Environment International. 26, 353-358.
7	
8	Kim, C., Lee, Y., Ong, S.K., 2003. Factors affecting EDTA extraction of lead from lead-
9	contaminated soils. Chemosphere 51, 845-853.
10	
11	La Force, M.J., Fendorf, S., 2000. Solid-phase iron characterization during common selective
12	sequential extractions. Soil Science Society of America Journal 64, 1608-1615.
13	
14	Larner, B.L., Seen, A.J., Townsend, A.T., 2006. Comparative study of optimized BCR sequential
15	extraction scheme and acid leaching of elements in the Certified Reference Material NIST 2711.
16	Analytica Chimica Acta 556, 444-449.
17	
18	Leštan, D., Kos, B., 2005. Soil washing using a biodegradable chelator, in: Nowack B., VanBriesen
19	J.M., ACS Symposium Series 910, Biogeochemistry of chelating agents, Oxford Uni. Press,
20	Oxford, pp. 383-397.
21	
22	Lim, TT., Chui, PC., Goh, KH., 2005. Process evaluation for optimization of EDTA use and
23	recovery for heavy metal removal from a contaminated soil. Chemosphere 58, 1031-1040.
24	
25	Luo, C., Shen, Z., Li, X., 2005. Enhanced phytoextraction of Cu, Pb, Zn and Cd with EDTA and
26	EDDS. Chemosphere 59, 1-11.
27	
28	McGrath, D., 1996. Application of single and sequential extraction procedures to polluted and
29	unpolluted soils. The Science of the Total Environment 178, 37-44.
30	
31	McKeague, J.A., 1967. An evaluation of 0.1 M pyrophosphate and pyrophosphate-dithionite in
32	comparison to oxalate as extractants of the accumulation products in podzols and some other soils.
33	Canadian Journal of Soil Science. 47, 95-99.
34	

1	Meers, E., Ruttens, A., Hopgood, M.J., Samson D., Tack F.M.G., 2005. Comparison of EDTA and
2	EDDS as potential soil amendments for enhanced phytoextraction of heavy metals. Chemosphere
3	58, 1011-1022.
4	
5	Mulligan, C.N., Yong, R.N., Gibbs, B.F., 2001. Remediation technologies for metal-contaminated
6	soils and groundwater: an evaluation. Engineering Geology 60, 193-207.
7	
8	Neaman, A., Waller, B., Mouele, F., Trolard, F., Bourrie, G., 2004. Improved methods for selective
9	dissolution of manganese oxides from soils and rocks. European Journal of Soil Science 55, 47-54.
10	
11	Nowack, B., 2002. Environmental chemistry of aminopolycarboxylate chelating agents.
12	Environmental Science and Technology 36, 4009-4016.
13	
14	Nowack, B., Sigg, L., 1996. Adsorption of EDTA and metal-EDTA complexes onto goethite.
15	Journal of Colloïd and Interface Science 177, 106-121.
16	
17	Papassiopi, N., Tambouris, S., Kontopoulos, A., 1999. Removal of heavy metals from calcareous
18	contaminated soils by EDTA leaching. Water, Air and Soil Pollution 109, 1-15.
19	
20	Pérez-Cid, B., Lavilla, I., Bendicho, C., 1998. Speeding up of a three-stage sequential extraction
21	method for metal speciation using focused ultrasound. Analytica Chimica Acta 360, 35-41.
22	
23	Peters, R.W., 1999. Chelant extraction of heavy metals from contaminated soils. Journal of
24	Hazardous Materials 66, 151-210.
25	
26	Pettit, L.D., Powell, H.K.J., 2001. IUPAC stability constants database, Version 5.3. Academic
27	Software, Otley.
28	
29	Quiros, M., Goodgame, D.M.L., Williams, D.J., 1992. Crystal structure and EPR spectrum of
30	bispyridinium bis(citrato)chromium(III) tetrahydrate. Polyhedron 11, 1343-1348.
31	
32	Römkens, P., Bouwman, L., Japenga, J., Draaisma, C., 2002. Potentials and drawbacks of chelate-
33	enhanced phytoremediation of soils. Environmental Pollution 116, 109-121.
34	

1	Salt, D.E., Smith, R.D., Raskin, I., 1998. Phytoremediation. Annual Review of Plant Physiology
2	and Plant Molecular Biology 49, 643-668.
3	
4	Schecher, W.D., McAvoy, D.C., 2001. MINEQL+: A Chemical Equilibrium Modeling System,
5	Version 4.5 for Windows. Environmental Research Software, Hallowell.
6	
7	Schwertmann, U., 1964. Differenzierung der Eisenoxide des Bodens durch Extraktion mit
8	Ammoniumoxalat-Lösung. Zeitschrift für Pflanzenernährung und Bodenkunde 105, 194-202.
9	
10	Smith, R.M., Martell, A.E., 1974. Critical Stability Constants, Volume 1. Plenum Press, New-York
11	and London.
12	
13	Smith, R.M., Martell, A.E., 1982. Critical Stability Constants, Volume 5. Plenum Press, New-York.
14	
15	Stumm, W., Sulzberger, B., 1992. The cycling of iron in natural environments: considerations based
16	on laboratory studies of heterogeneous redox processes. Geochimica et Cosmochimica Acta 56,
17	3233-3257.
18	
19	Tandy, S., Bossart K,., Mueller, R., Ritschel, J., Hauser L., Schulin R., Nowack B., 2004.
20	Extraction of heavy metals from soils using biodegradable chelating agents. Environmental Science
21	and Technology 38, 937-944.
22	
23	Turgut, C., Pepe, M.K., Cutright, T.J., 2004. The effect of EDTA and citric acid on
24	phytoremediation of Cd, Cr and Ni from soil using Helianthus annuus. Environmental Pollution
25	131, 147-154.
26	
27	Ure, A., Quevauviller, P., Muntau, H., Griepink, B., 1993. Improvements in the determination of
28	extractable contents of trace metals in soil and sediment prior to certification. Commission of the
29	European Communities, Community Bureau of Reference - BCR information, EUR 14763 EN,
30	Brussels.
31	
32	Wasay, S.A., Barrington, S., Tokunaga, S., 2001. Organic acids for the in situ remediation of soils
33	polluted by heavy metals: soil flushing in columns. Water, Air and Soil Pollution 127, 301-314.
34	

- 1 Xiao-Quan, S., Bin, C., 1993. Evaluation of sequential extraction for speciation of trace metals in
- 2 model soil containing natural minerals and humic acid. Analytical Chemistry 65, 802-807.

1	Table captions
2	
3	<b>Table1:</b> Sequential extractions procedure for 0.5 g of air-dried soil
4	
5	Table2: Main physical and chemical properties of the soil
6	
7	<b>Table 3:</b> Cr in the soil fractions before and after treatments with chelants
8	
9	<b>Table 4:</b> Ni in the soil fractions before and after treatments with chelants
10	
11	<b>Table 5:</b> Chelant acidity constants (pKa) and complexation constants ( $LogK_{ML}$ ) with $Cr^{3+}$ and $Ni^{2+}$
12	
13	Table 6: Speciation of solubilized Cr after a single extraction (140 h) by the chelants (chelant
14	concentration 0.05 mol.L <sup>-1</sup> ); % Cr was based on total Cr content in soil
15 16	Figure captions
17	
18	Figure 1: Extraction of Cr (a) and Ni (b) vs. contact time (chelant concentration 0.01 mol.L <sup>-1</sup> ; 5 g
19	of soil in 50 mL); % Cr was based on total Cr content. Error bars represent the standard deviation of
20	three samples.
21	
22	Figure 2: Cr and Ni extracted vs. chelating agent concentration after a single extraction (% Cr was
23	based on total Cr content). Error bars represent the standard deviation of three samples.
24	
25	Figure 3: Successive extractions of Cr and Ni (E1: first extraction, E2: second extraction, E3: third
26	extraction); % Cr was based on total Cr content; chelant concentrations 0.05 mol.L <sup>-1</sup> . Error bars
27	represent the standard deviation of three samples.

	Operationally defined fractions	Reagents	Time and sonication power
R1	"acid extractable"	20 mL AcOH 0.11 mol.L <sup>-1</sup>	7 min-20W
R2	"reducible"	$\begin{array}{c} 20 \text{ mL NH}_2\text{OH-HCl} \\ 0.1 \text{mol.L}^{-1}, \end{array}$	7 min-20W
		reagent adjusted to pH=2 with HNO <sub>3</sub>	
R3	"oxidizable"	10 mL H <sub>2</sub> O <sub>2</sub> 30%	2 min-20W
		25 mL AcONH <sub>4</sub> 1 mol.L <sup>-1</sup> , reagent adjusted to pH=2 with HNO <sub>3</sub>	6 min-20W
R4	"residual"	7.5 mL HNO <sub>3</sub> 69% + 2.5 mL HCl 37%	microwave- assisted digestion

2 Sequential extractions procedure for 0.5 g of air-dried soil

2 Main physical and chemical properties of the soil

Parameters		Values	
Clay (< 2 µm)		177	
Fine silt (2/20 µm)		161	
Coarse silt (20/50 µm)	63		
Fine sand (50/200µm)		119	
Coarse sand (200/2000 µm)	g.kg <sup>-1</sup>	480	
Al		$43.1\pm0.9$	
Fe		$33.6\pm0.8$	
Mg		$2.6\pm0.1$	
Ca		$2.2\pm0.1$	
Mn		$921\pm36$	
Zn		$138\pm4$	
Cu		$29 \pm 2$	
Pb	mg.kg <sup>-1</sup>	$87 \pm 3$	
Со		$40 \pm 2$	
Cr		$113 \pm 10$	
Ni		$280\pm20$	

2 Cr and Ni in the soil fractions (mg.kg<sup>-1</sup>) before and after treatments with chelants

	Treatment extraction	Fractions				
		R1	R2	R3	R4	
Cr	Control	$0.081\pm0.003$	$0.68\pm0.02$	$3.44\pm0.09$	$114\pm39$	
	EDTA	$0.12\pm0.02$	$1.33\pm0.09$	$2.01\pm0.32$	$88.13\pm0.01$	
Ni	Citric acid	$0.15\pm0.01$	$1.13\pm0.04$	$2.04\pm0.33$	$106 \pm 12$	
	Histidine	$0.18\pm0.02$	$1.24\pm0.10$	$2.5\pm0.2$	$96\pm2$	
	Control	$4.1\pm0.3$	$12.6\pm0.4$	$12 \pm 2$	$201\pm20$	
	EDTA	$0.8\pm0.2$	$6.6\pm0.5$	$8 \pm 1$	$177 \pm 12$	
	Citric acid	$0.78 \pm 0.01$	$5.4\pm0.7$	$5.8\pm0.1$	$148\pm51$	
	Histidine	$0.58\pm0.07$	$4.1\pm0.7$	$9\pm4$	$155\pm 64$	

3				
4 5 6	Chelant	pKa <sup>b</sup> (T=25°C, I=0.1 M)	$\frac{LogK_{ML}}{(T = 25^{\circ}C, I = 0.1 M)}$	
7 8 9	EDTA	10.17, 6.11, 2.68, 1.5	23.4 °	20.1 °
9 10 11	Citric acid	5.66, 4.34, 2.90	8.7 <sup>c,d</sup>	6.6 <sup>c</sup>
12 13 14	Histidine	9.08, 6.02, 1.7	nd	16.6 <sup>c</sup>

2 Chelant acidity constants (pKa) and complexation constants ( $LogK_{ML}^{a}$ ) with  $Cr^{3+}$  and  $Ni^{2+}$ 

14 15 nd: no data

<sup>a</sup>  $K_{ML} = [ML]/[M].[L]$  with L = fully deprotonated ligand and M = metal cation (charges omitted for

17 simplification)

- 18 <sup>b</sup> from Smith and Martell, 1974, 1982;
- <sup>c</sup> from Pettit and Powell, 2001;
- 20 <sup>d</sup> from Schecher and McAvoy, 2001

Elements solubilized by the chelants after a single mobilization (140h) (chelant concentration 0.05
mol.L<sup>-1</sup>)

Soluble metals	Concentration ( $\mu$ mol.L <sup>-1</sup> )			
Soluble metals	EDTA	Citric acid	Histidine	
Al	$7360\pm82$	$10579\pm39$	$82 \pm 4$	
Fe	$4570\pm76$	$5850\pm44$	$29\pm2$	
Mg	$564\pm7$	$1150\pm13$	$218\pm2$	
Ca	$4360\pm150$	$3550\pm79$	$788\pm4$	
Mn	$877 \pm 17$	$909 \pm 12$	$49 \pm 2$	
Co	$14.8\pm0.3$	$14.1\pm0.2$	$4.7\pm0.2$	
Cu	$14 \pm 1$	$0.94\pm0.06$	$4.9\pm0.9$	
Zn	$13.09\pm0.05$	$16.8\pm0.8$	$3.6\pm0.2$	
Pb	$11.8\pm0.1$	$1.01\pm0.05$	ND	
Cr	$8.5 \pm 0.3$	$14 \pm 1$	$1.35\pm0.02$	
Ni	$26\pm 6$	$40\pm5$	$17.8\pm0.8$	

4 ND: not detected

- 2 Speciation of solubilized Cr after a single extraction (140 h) by the chelants (chelant concentration
- 3 0.05 mol.L<sup>-1</sup>)

Chelant	$Cr_T$ after 140 h (µg.L <sup>-1</sup> )	Cr(VI) after 140 h (µg.L <sup>-1</sup> )	%/Cr <sup>a</sup>	Cr(III) (µg.L <sup>-1</sup> )	%/Cr <sup>a</sup>
Citric acid EDTA	$\begin{array}{c} 738 \pm 67 \\ 442 \pm 16 \end{array}$	$\begin{array}{c} 186\pm40\\ 64\pm10 \end{array}$	$\begin{array}{c} 1.6 \pm 0.3 \\ 0.56 \pm 0.09 \end{array}$	552 378	$4.9 \pm 0.3$ $3.34 \pm 0.09$
Histidine Water	$\begin{array}{c} 70.4 {\pm}~0.9 \\ 17~{\pm}~1 \end{array}$	15 ± 3 ND <sup>b</sup>	0.1 ± 0.03	55 -	0.49 ± 0.03

**a**: <sup>7</sup> Cr was based on total Cr content in soil

**b**: not detected

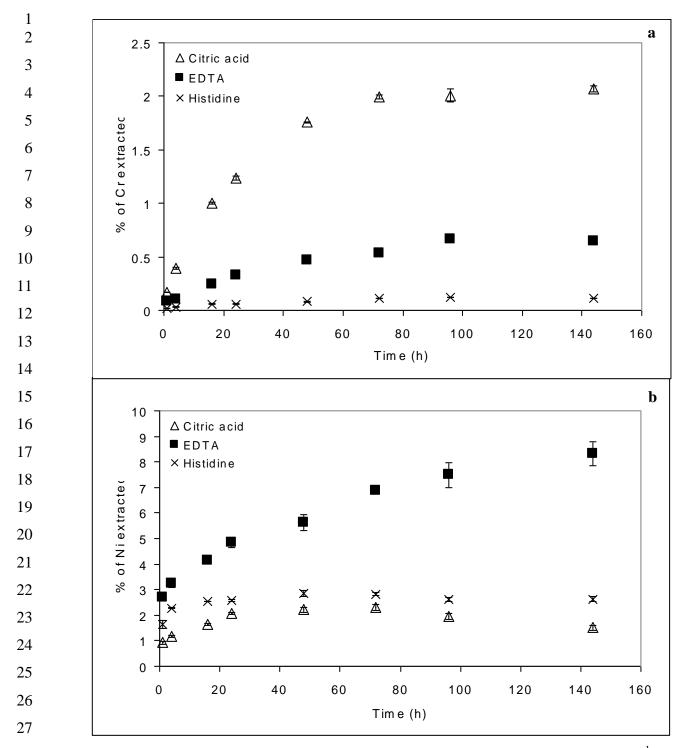
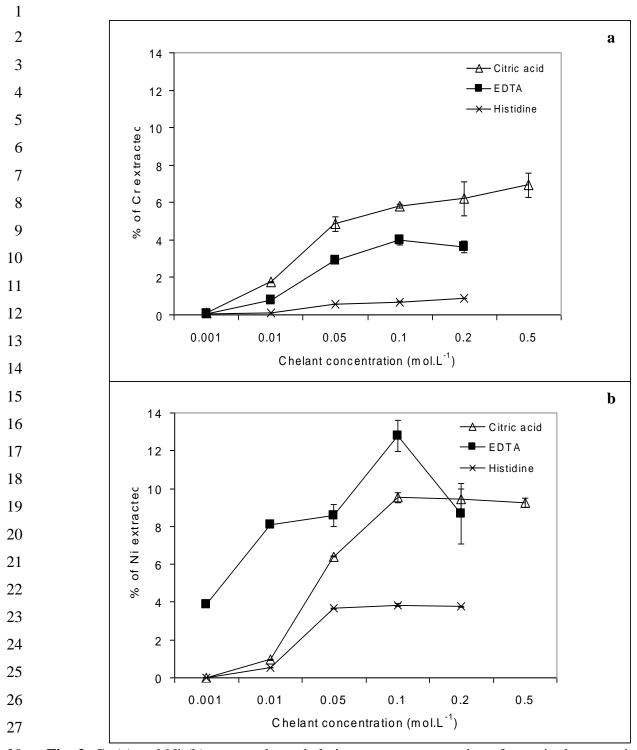
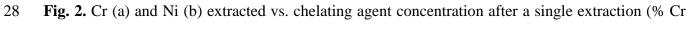
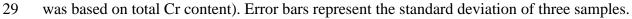


Fig. 1. Extraction of Cr (a) and Ni (b) vs. contact time (chelant concentration 0.01 mol.L<sup>-1</sup>; 5 g of soil in 50 mL); % Cr was based on total Cr content. Error bars represent the standard deviation of three samples.







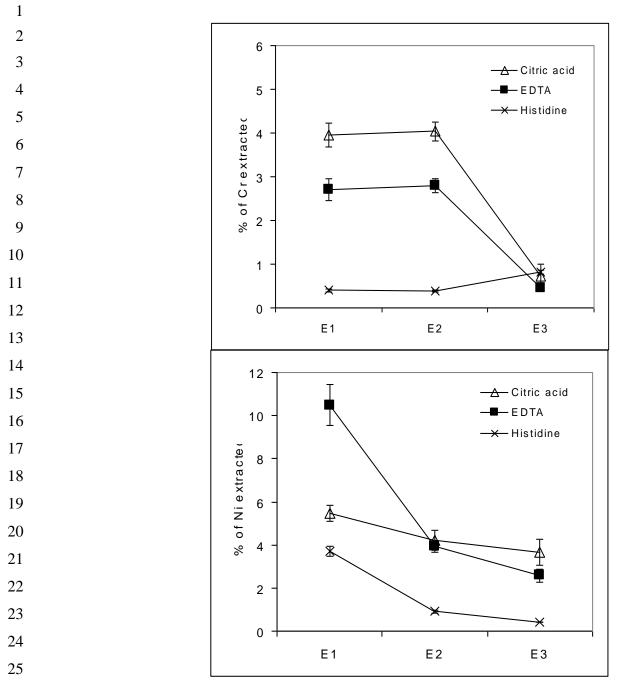


Fig. 3. Successive extractions of Cr and Ni (E1: first extraction, E2: second extraction, E3:
third extraction); % Cr was based on total Cr content; chelant concentrations 0.05 mol.L<sup>-1</sup>.
Error bars represent the standard deviation of three samples.